

# Logging In

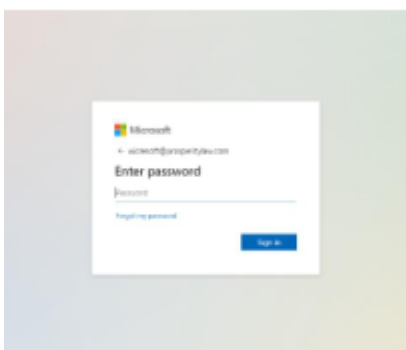
## Walkthrough

To log in:

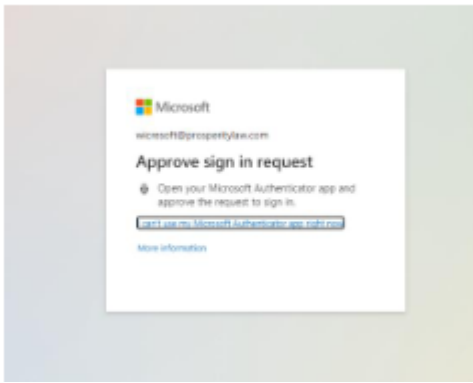
1. Navigate to the following URL: <https://login.mimecast.com>
2. Enter your Email Address in the logon screen.
3. Click on the Next button.
4. In the Password field, enter the password that has been provided by your Administrator.

### Note:

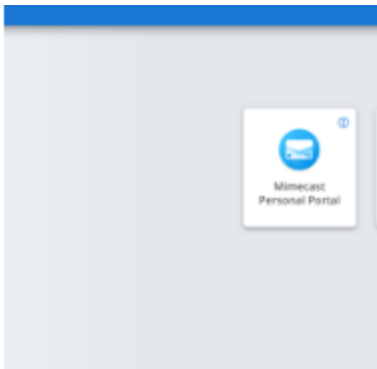
If your administrator has chosen to use a Single Sign-On technology you will be redirected to the sign in page of the identity provider.



You may be prompted to approve any Microsoft MFA request



Once logged in, choose Personal Portal:



---

Revision #1  
Created 6 June 2022 13:10:49 by Jake  
Updated 6 June 2022 13:13:53 by Jake